

Power Apps UX: Building Sticky Apps

April Dunnam

Principal Power Platform Advocate, Microsoft





April Dunnam





Power Apps & the Power Platform



Power BI Business analytics



Power Apps Application development



Power Automate Workflow automation



Power Virtual Agents Intelligent virtual agents



Data connectors



Portals



Al Builder

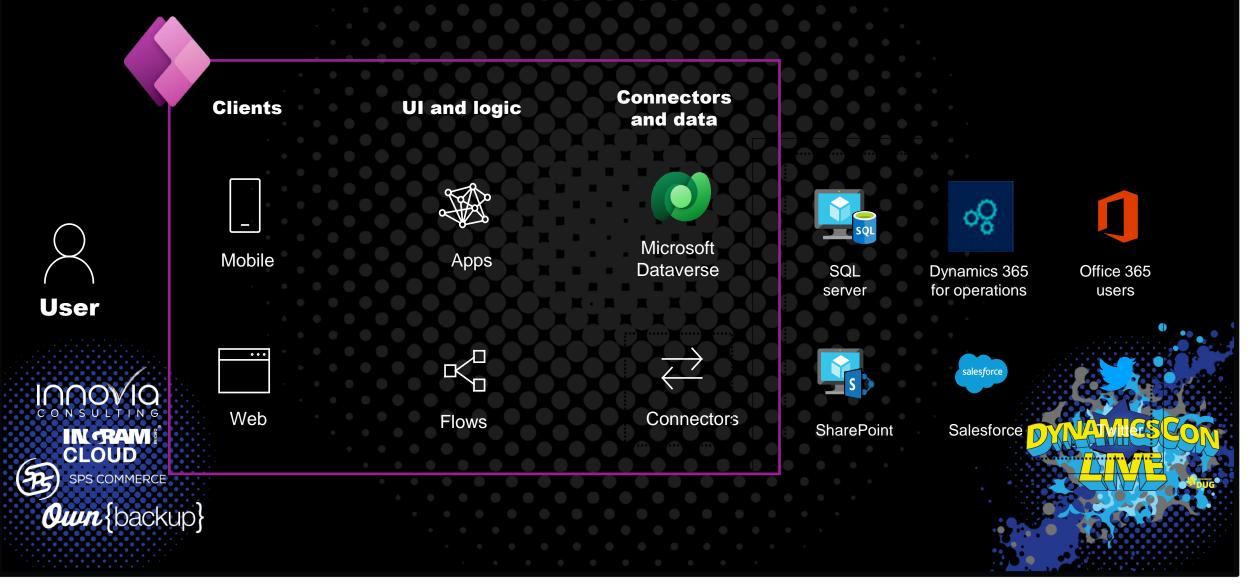


Microsoft





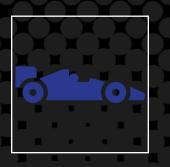
Power Apps Enables Low-code Development



What makes an app "Sticky"?



Accessible



Performant



Appealing



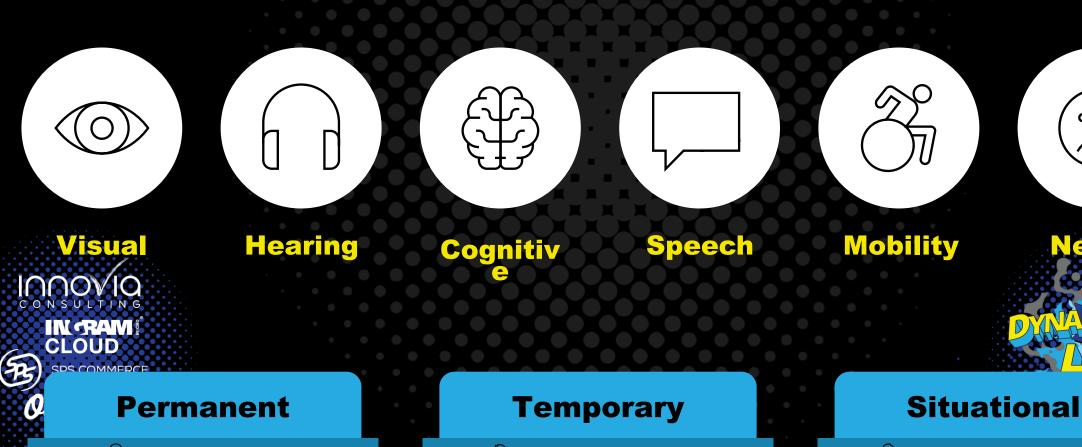




Universal experience = accessibility = inclusive design

Building an accessible app means making it usable by as many people as possible

(arm injury)



(one arm)

(new parent)

Accessible Apps Respect Cognitive Load

- Cognitive Load = amount of effort exerted when reasoning or thinking
- Goal: Simplify the journey so end users don't feel overwhelmed or confused











Be mindful of font size

Avoid Popups

Have a consistent logical layout

Ensure proper contrast



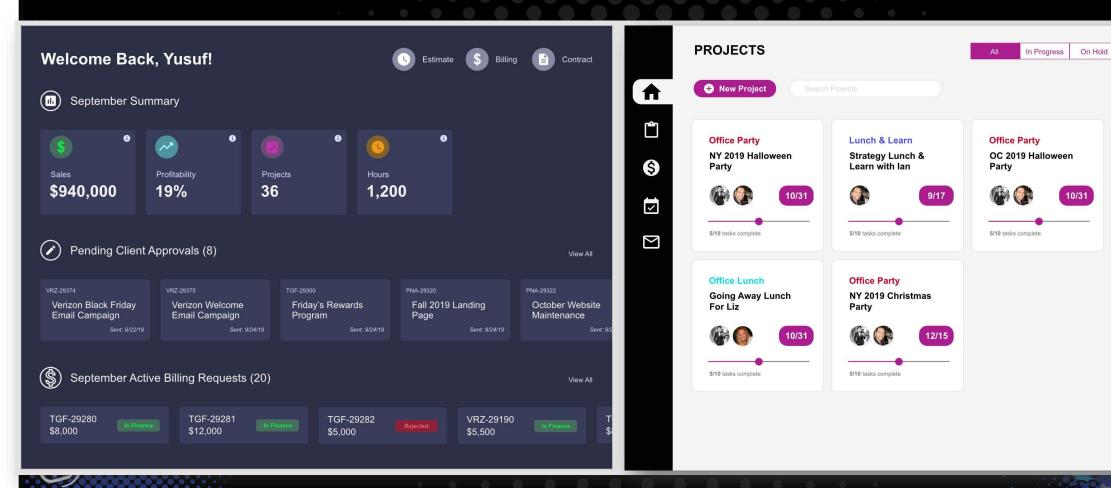


Don't: Have too many steps, controls, or buttons ☑ Do: Keep it simple









Completed

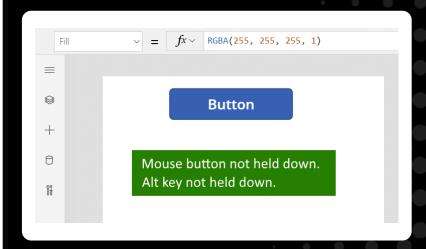
Fitness

Cycle Class

5/10 tasks complete

NY Team Group Soul

Accessible navigation for app builders and users with keyboard shortcuts





Name:	Address:	
First Name:	Street:	
Middle Initial:	City:	
Last Name:	State or Province:	
ithout enhanced group		
Name:	Address:	
Name:	Address:	

Design using keyboard shortcuts

Constitution of the Power Apps platform accessible Constitution of the Power Apps platform



Own {backup}

Create apps that support keyboard shortcuts

Ensure that your creations are accessible by easily enabling keyboard shortcut functions as you develop.

Enhanced groups ensure proper keyboard navigati

Use enhanced groups to ensure the can easily navigate throught the can be said to ensure the can easily navigate through the c

Keyboard support



Set Accessibility Labels for all controls



Interactive elements (i.e. buttons) set TabIndex to 0

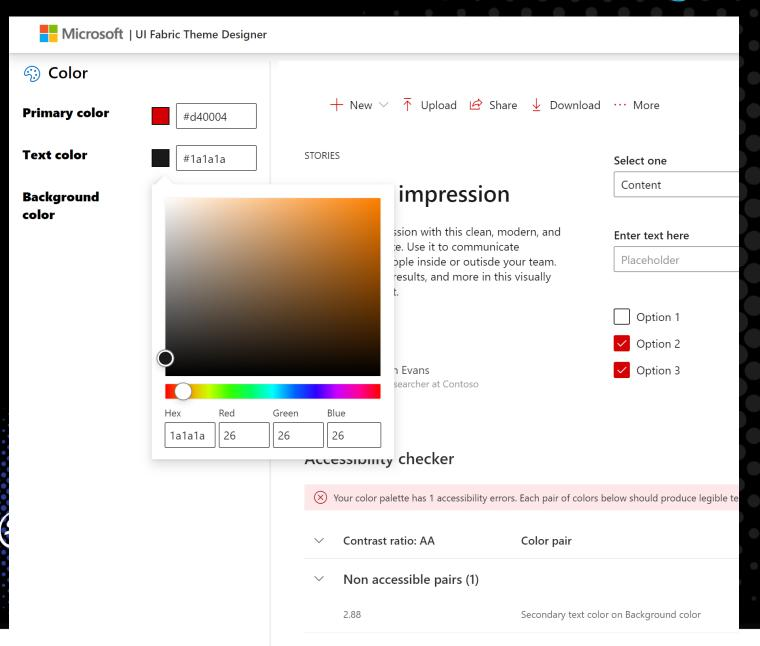


Decorative elements or text (i.e. images), set Tablndex to -1.



Avoid setting tab index higher than zero.

Theme Designer



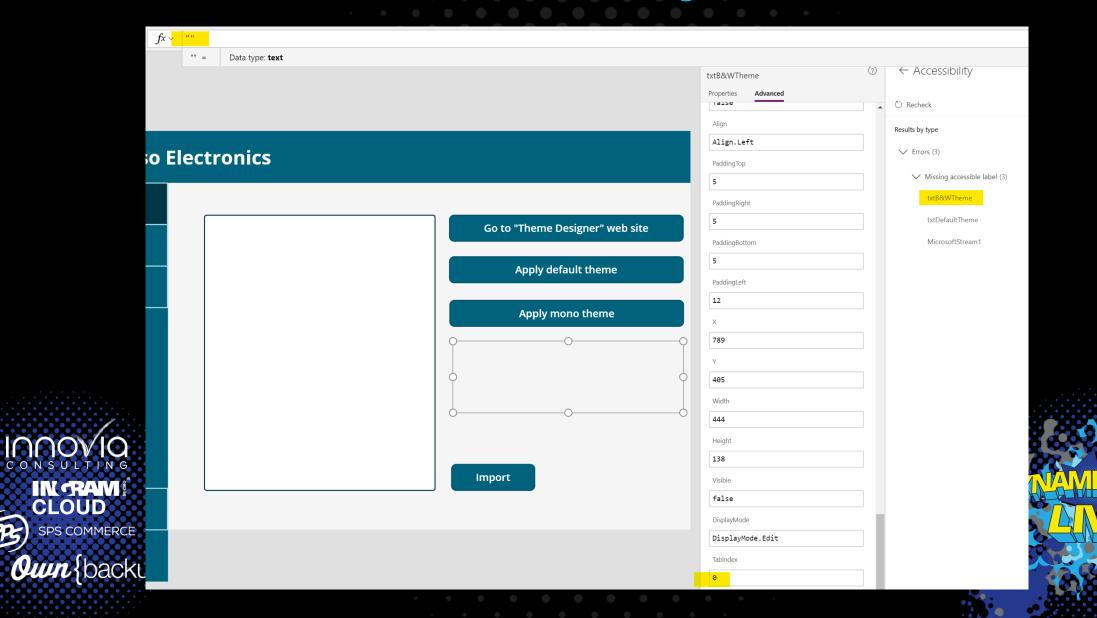
Export theme

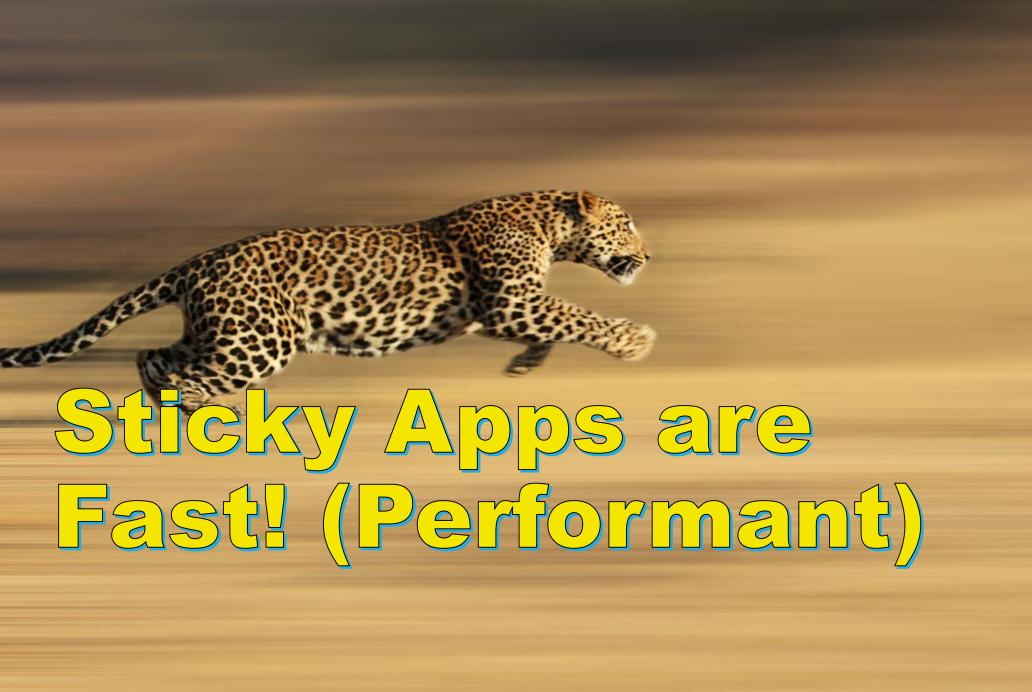
This code block creates the theme you have configured above using the createTheme utility function. Calling Customizations.applySettings with this theme will automatically apply the configured theming to any Fabric controls used within the same app. You can also export this example to CodePen with a few component examples below.

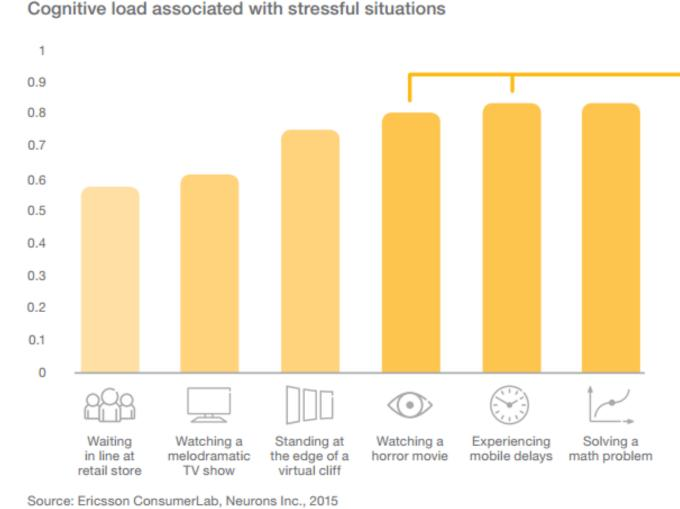
Code JSON PowerShell

```
"themePrimary": "#d40004",
"themeLighterAlt": "#fdf3f3",
"themeLighter": "#f8d0d1",
"themeLight": "#f2a9ab",
"themeTertiary": "#e55c5e",
"themeSecondary": "#d91a1d",
"themeDarkAlt": "#be0003",
"themeDark": "#a10003",
"themeDarker": "#770002",
"neutralLighterAlt": "#faf9f8",
"neutralLighter": "#f3f2f1",
"neutralLight": "#edebe9",
"neutralQuaternaryAlt":
"#e1dfdd",
"neutralQuaternary":
"#d0d0d0",
"neutralTertiaryAlt": "#c8c6c4",
"neutralTertiary": "#595959",
"noutralCocondani" "#272727"
```

Use the Accessibility Checker









The level of stress caused by mobile delays was comparable to watching a horror movie



he Importance of Performance

Own {backup}

Pillars of Performance



OPTIMIZE DATASETS



UNDERSTAND DELEGATION



REDUCE CONTROLS




REUSE CODE



https://docs.microsoft.com/powerapps/maker/canvas-apps/performance-tips







KEEP TOTAL DATA CONNECTORS PER APP UNDER 30

LIMIT SEQUENTIAL DATA **OPERATIONS WITH** CONCURRENT()

AVOID MULTIPLE CALLS TO YOUR DATA SOURCE





Understand Delegation





DELEGABLE
GOOD! REQUEST PROCESSED
AT THE DATA SOURCE THEN
RETURNED TO APP.
ALL DATA ACCOUNTED FOR

NON-DELEGABLE
BAD - REQUEST CAN'T BE
PROCESSED AT THE DATA
SOURCE. MUST BE DONE IN
THE APP.
LIMIT TO 2K ROWS OF DATA



Avoiding Delegation Issues

number: A numeric value for this min operation

Delegation warning. The "Filter" part of this formula might not work correctly on large data sets.

 $fx \vee$

Filter(Accounts, 'Credit Limit' < Min('Annual Revenue', 2000))

Dataverse

ltem	Number [1]	Text [2]	Option Set	DateTime [3]	Guid
Filter	Yes	Yes	Yes	Yes	Yes
Sort	Yes	Yes	No	Yes	-
SortByColumns	Yes	Yes	No	Yes	-
Lookup	Yes	Yes	Yes	Yes	Yes
=, <>	Yes	Yes	Yes	Yes	Yes
<, <=, >, >=	Yes	Yes	No	Yes	-
And/Or/Not	Yes	Yes	Yes	Yes	Yes
StartsWith	-	Yes	-	-	-
IsBlank	Yes [4]	Yes [4]	No [4]	Yes [4]	Yes
Sum, Min, Max, Avg	Yes [5]	-	-	No	-

SharePoint

Item	Number	Text	Boolean	DateTime	Complex [1]
Filter	Yes	Yes	Yes	No [4]	Yes
Sort	Yes	Yes	Yes	Yes	No
SortByColumns	Yes	Yes	Yes	Yes	No
Lookup	Yes	Yes	Yes	No	Yes
=	Yes	Yes	Yes	No [4]	Yes
<, <=,<>, >, >=	Yes [2]	No	No	No	Yes
StartsWith	-	Yes	-	-	Yes
IsBlank	-	No [3]	-	-	No

Reduce Controls







LIMIT # OF CONTROLS PER SCREEN <300

OOVIO
ONSULTING
INCRAM®
CLOUD
SPS COMMERCE

Own {backup}

LIMIT # OF CONTROLS PER APP < 500 LIMIT COMPLEX CONTROL USE (PICTURES, CAMERA, PDF VIEWER, VIDEO, ETC)



Reuse Code



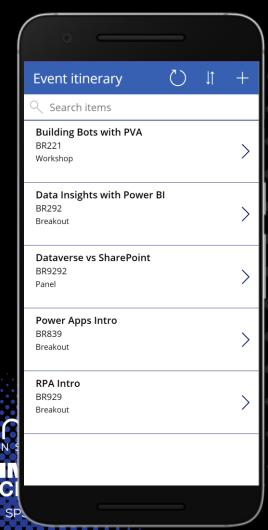


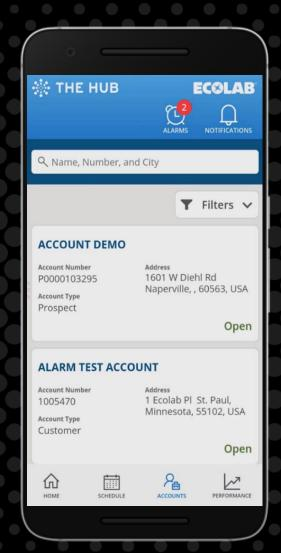


SCREENS - ONE SCREEN FOR NEW, EDIT AND VIEW FORM

INCRAMI CLOUD SPS COMMERCE Own {backup} CODE - REFERENCE OTHER CONTROLS INSTEAD OF COPYING THE SAME FORMULA AVOID MULTIPLE LOOKS IN YOUR CODE WITH THE WITH() FUNCTION







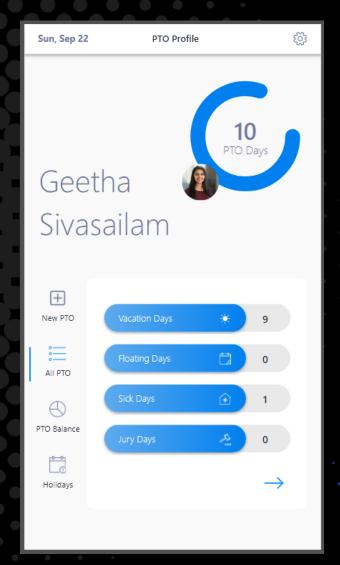
Sticky Apps are Appealing



Use the HTML Control

- Gives you more design flexibility
 - Add additional CSS
 - Box Shadows
 - Gradients
 - Text Shadows

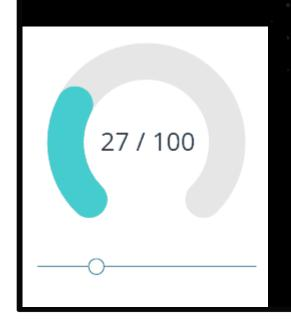






Experiment with SVG's

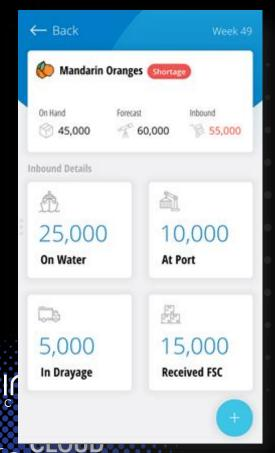
- Give you more image options
 - More icons
 - Interactive images



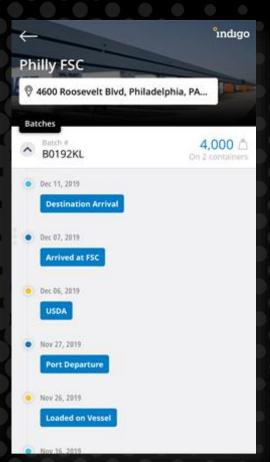


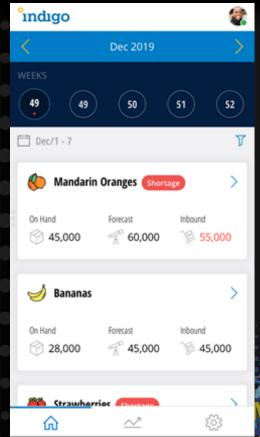
Baden Wurttemberg	>	Bavaria	>
Brandenburg	>	Berlin	>
Bremen	>	Hamburg	>
Hesse	>	Mecklenburg-	>
Lower Saxony	>	North Rhine-Westphalia	>
Rhineland-Palatinate	>	Saarland	>
Saxony	>	Saxony-Anhalt	>
Schleswig-Holstein	>	Thuringia	>













SPS COMMERCE

Own {backup}

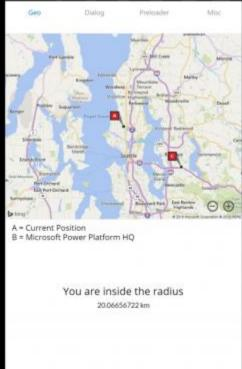
Standardize with Components

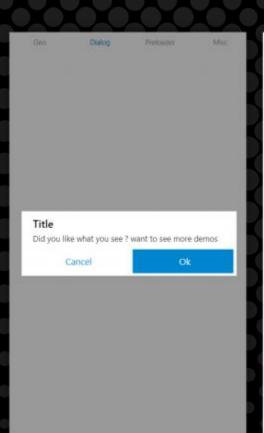
- Standardize and reuse common elements
 - Headers
 - Footers
 - Menus
 - Dialogs
 - Loading

IN RAW!

SPS COMMERCE

Own {backup}





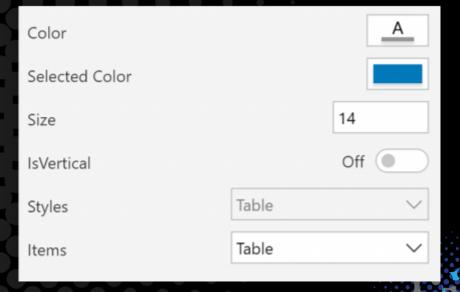




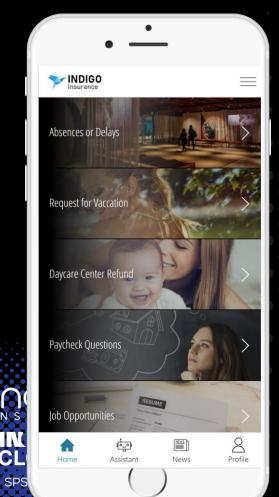
Tab Navigator

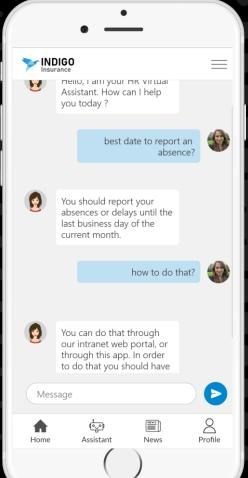
Geo Dialog Preloader Misc

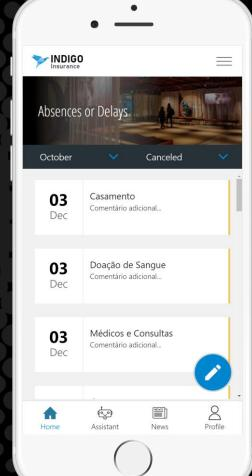


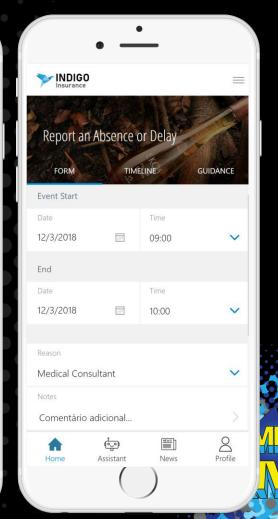














Make Your Apps Responsive

 Responsive = Design pattern where text, images, videos, controls, etc adapt to and are optimized for the device you're on (mobile, desktop, tablet)



Stay in the native app experience



Have consistent branding







COLOR SCHEME

TYPOGRAPHY




INCOVIO CONSULTING INCRAMI CLOUD SPS COMMERCE Own {backup}

Add Personalization



Welcome message



Filtered views



Configurable options (light mode/dark mode)

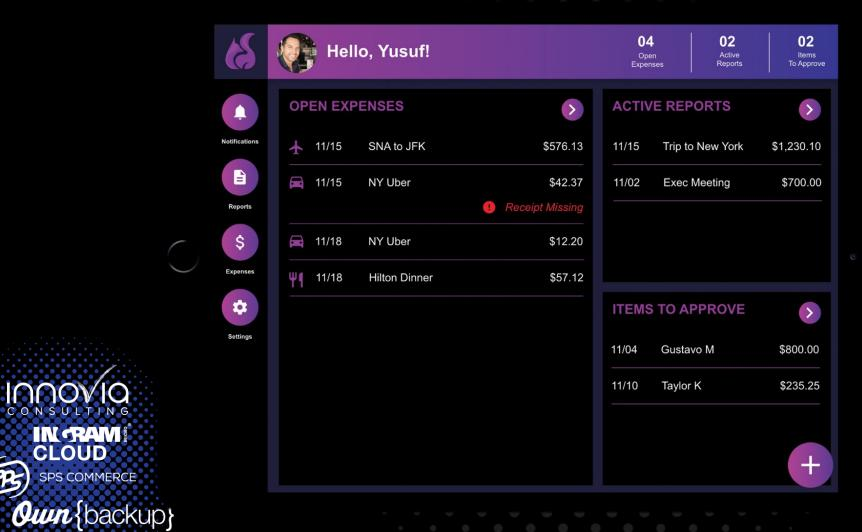


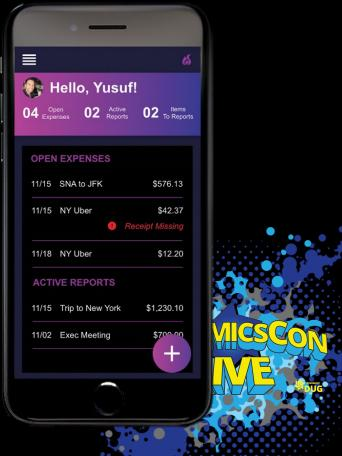




IIN RAIVI!

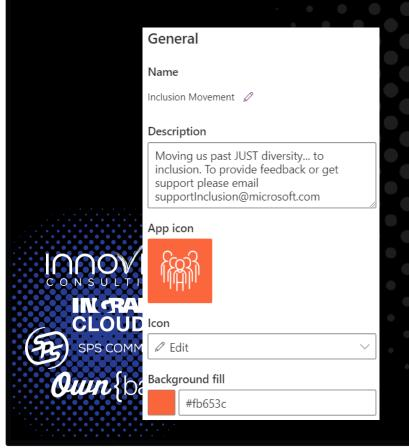
SPS COMMERCE





Bonus: Plan for Discoverability

Discoverability in the context of UX design means planning and executing best practices in app branding and categorization which will **enable users to Discover application value** amongst the larger cloud of apps available to them.







Resources

April's YouTube: https://youtube.com/c/aprildunnam

<u>Create accessible canvas apps - Power Apps | Microsoft Docs</u>

HOW TO: Create Featured and Hero PowerApps to prom... - Power Platform Community (microsoft.com)

PowerApps Discoverability in the Enterprise | Microsoft Power Apps

What is Cognitive Load? | Interaction Design Foundation (IxDF) (interaction-design.org)

<u>Design Principles: Visual Weight And Direction — Smashing Magazine</u>

<u>UX Patterns: Control Positioning | Microsoft Power Apps</u>

Building responsive canvas apps - Power Apps | Microsoft Docs

Overview of performance insights in Power Apps - Power Apps | Microsoft Docs

Power Apps Code Review Tool | Microsoft Power Apps

<u>Diagnosing performance issues in a Power Automate project - Power Automate | Microsoft Docs</u>

Power Apps for Teams

Design your app with advanced UI components - Teams | Microsoft Docs

Https://aka.ms/COEStarterKitComponents



